HOOSIERS BY THE NUMBERS

Your premier source for labor market information for Indiana.



UI CLAIMANT PROFILE

			MI 13	1110	for the second	
	4.19 1 1 1 1 1 1 1 1 1 1 1 1 1 1 1 1 1 1	77971	nt F	sen	efits	5
Unemp Linercurately, givin	C/S	ime	FO	ilure to do so	o may result i	n th
omplete this accu		details as Persona	I Informatio	on Other Name	5	
d. Fine ant Address:	ore			211		
r:	State: Mobile	Telephon	e			

4th Quarter 2023 Unemployment Claimant Insurance Profile

Reported By Mike Petro

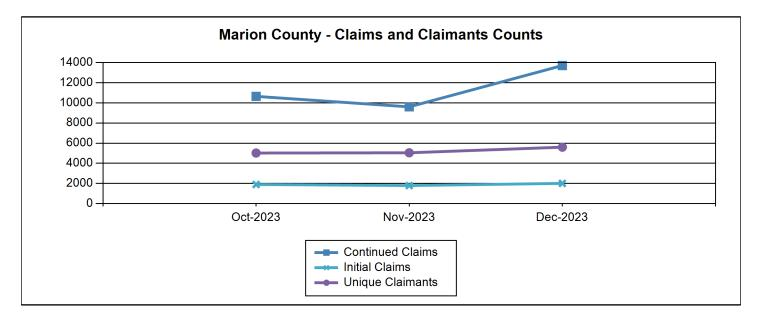
Regional Workforce Analyst Email Mike GPetro@dwd.in.gov Tel: 317-232-8539



This report is a profile of UI Claimants receiving benefits for Unemployment Insurance. The numbers presented in this profile do not represent the total unemployed population.

Claimants by Month - All NAICS Combined EGR12- Marion County 2023Q4

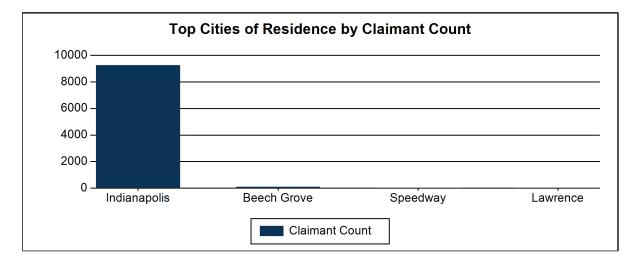
Month	Continued Claims	Initial Claims	Unique Claimants
Oct-2023	10,648	1,902	5,025
Nov-2023	9,609	1,796	5,048
Dec-2023	13,707	2,012	5,605



Note that continued claims counts may include multiple claims for the same individual.

Claimants by Indiana City of Residence - All NAICS Combined Marion County 2023Q4

City Name	Claimants	% of Total
Indianapolis	9,255	97.65%
Beech Grove	101	1.07%
Speedway	36	0.38%
Lawrence	12	0.13%
Cumberland	*	*
Avon	*	*
Clermont	*	*
New Augusta	*	*
Eagle Creek	*	*
Castleton	*	*
Southport	*	*
Noblesville	*	*
Gary	*	*
Fishers	*	*
Anderson	*	*
Wanamaker	*	*
Greenfield	*	*
Greenwood	*	*
Martinsville	*	*
Zionsville	*	*
Elkhart	*	*
Goshen	*	*
Mooresville	*	*
Greencastle	*	*
Lake Station	*	*
Other	12	0.13%
Total	9,478	

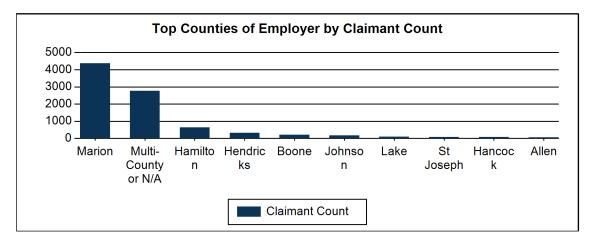


	Claimants by Inc	diana County of Residence - All NAICS Combined
Marion County		
2023Q4		
County Name	Claimants	% of Total

County Name	Claimants	% of Total
Marion	9,478	100.00%
Total	9,478	

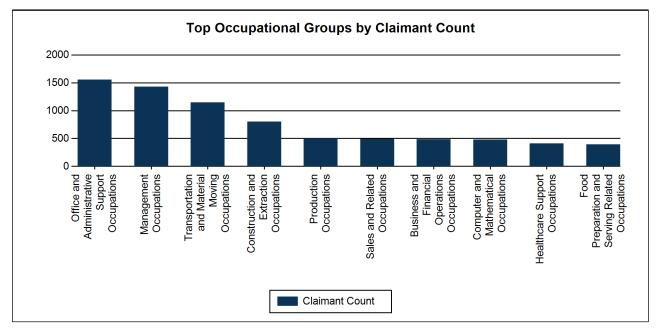
Claimants by Indiana County of Employer - All NAICS Combined Marion County 2023Q4

County Name	County Fips	Claimants
Marion	097	4,380
Multi-County or N/A		2,761
Hamilton	057	647
Hendricks	063	323
Boone	011	213
Johnson	081	163
Lake	089	95
St Joseph	141	77
Hancock	059	74
Allen	003	58
Tippecanoe	157	52
Bartholomew	005	51
Howard	067	50
Clark	019	45
Monroe	105	41
Delaware	035	39
Porter	127	37
Morgan	109	35
Shelby	145	30
Elkhart	039	30
Vanderburgh	163	30
Madison	095	28
Grant	053	20
Vigo	167	14
La Porte	091	14
Other		171
Total		9,478



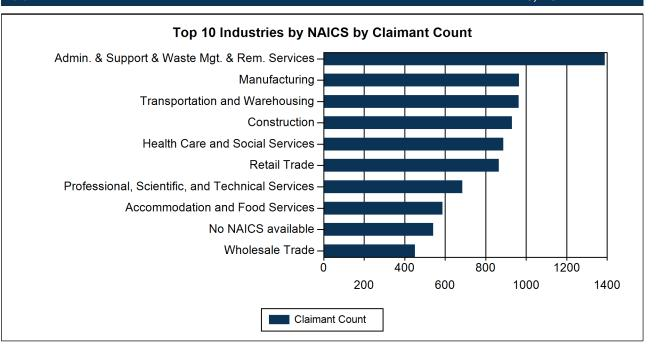
Occupational Group Based on Self-Reported SOC Code - All NAICS Combined Marion County 2023Q4

Office and Administrative Support Occupations 430 1,553 16.39% Management Occupations 110 1,429 15.08% Transportation and Material Moving Occupations 530 1,146 12.09% Construction and Extraction Occupations 570 803 8.47% Production Occupations 510 500 5.28% Sales and Related Occupations 410 489 5.16% Business and Financial Operations Occupations 130 488 5.15% Computer and Mathematical Occupations 150 480 5.06% Healthcare Support Occupations 310 409 4.32% Food Preparation and Serving Related Occupations 350 393 4.15% Building and Grounds Cleaning and Maintenance Occ 370 295 3.11% Installation, Maintenance, and Repair Occs 490 290 3.06% Healthcare Practitioners and Technical Occupations 170 182 1.92% Arts, Design, Entertainment, Sports, and Media Occ 270 179 1.89% Community and Social Services Oc	Occupational Group Description	SOC Code	Claimants	% of Total
Transportation and Material Moving Occupations5301,14612.09%Construction and Extraction Occupations4708038.47%Production Occupations5105005.28%Sales and Related Occupations4104895.16%Business and Financial Operations Occupations1304885.15%Computer and Mathematical Occupations1504805.06%Healthcare Support Occupations3104094.32%Food Preparation and Serving Related Occupations3503934.15%Building and Grounds Cleaning and Maintenance Occ3702953.11%Installation, Maintenance, and Repair Occs4902903.06%Healthcare Practitioners and Technical Occupations2902552.69%Architecture and Engineering Occupations1701821.92%Arts, Design, Entertainment, Sports, and Media Occ2701791.89%Community and Social Services Occupations2101361.43%Protective Service Occupations2501081.14%Personal Care and Service Occupations390900.95%Life, Physical, and Social Science Occupations190670.71%Legal Occupations230340.36%Farming, Fishing, and Forestry Occupations450200.21%N/AN/A******Military Specific Occupations550**	Office and Administrative Support Occupations	430	1,553	16.39%
Construction and Extraction Occupations 470 803 8.47% Production Occupations 510 500 5.28% Sales and Related Occupations 410 489 5.16% Business and Financial Operations Occupations 130 488 5.15% Computer and Mathematical Occupations 150 480 5.06% Healthcare Support Occupations 310 409 4.32% Food Preparation and Serving Related Occupations 350 393 4.15% Building and Grounds Cleaning and Maintenance Occ 370 295 3.11% Installation, Maintenance, and Repair Occs 490 290 3.06% Healthcare Practitioners and Technical Occupations 290 255 2.69% Architecture and Engineering Occupations 170 182 1.92% Arts, Design, Entertainment, Sports, and Media Occ 270 179 1.89% Community and Social Services Occupations 210 136 1.43% Protective Service Occupations 250 108 1.14% Personal Care and Service Occupations	Management Occupations	110	1,429	15.08%
Production Occupations5105005.28%Sales and Related Occupations4104895.16%Business and Financial Operations Occupations1304885.15%Computer and Mathematical Occupations1504805.06%Healthcare Support Occupations3104094.32%Food Preparation and Serving Related Occupations3503934.15%Building and Grounds Cleaning and Maintenance Occ3702953.11%Installation, Maintenance, and Repair Occs4902903.06%Healthcare Practitioners and Technical Occupations2902552.69%Architecture and Engineering Occupations1701821.92%Arts, Design, Entertainment, Sports, and Media Occ2701791.89%Community and Social Services Occupations2101361.43%Protective Service Occupations2501081.14%Personal Care and Service Occupations190670.71%Legal Occupations230340.36%Farming, Fishing, and Forestry Occupations450200.21%N/A******Military Specific Occupations550**	Transportation and Material Moving Occupations	530	1,146	12.09%
Sales and Related Occupations4104895.16%Business and Financial Operations Occupations1304885.15%Computer and Mathematical Occupations1504805.06%Healthcare Support Occupations3104094.32%Food Preparation and Serving Related Occupations3503934.15%Building and Grounds Cleaning and Maintenance Occ3702953.11%Installation, Maintenance, and Repair Occs4902903.06%Healthcare Practitioners and Technical Occupations2902552.69%Architecture and Engineering Occupations1701821.92%Arts, Design, Entertainment, Sports, and Media Occ2701791.89%Community and Social Services Occupations2101361.43%Protective Service Occupations2501081.14%Personal Care and Service Occupations390900.95%Life, Physical, and Social Science Occupations190670.71%Legal Occupations230340.36%Farming, Fishing, and Forestry Occupations450200.21%N/A******Military Specific Occupations550**	Construction and Extraction Occupations	470	803	8.47%
Business and Financial Operations Occupations1304885.15%Computer and Mathematical Occupations1504805.06%Healthcare Support Occupations3104094.32%Food Preparation and Serving Related Occupations3503934.15%Building and Grounds Cleaning and Maintenance Occ3702953.11%Installation, Maintenance, and Repair Occs4902903.06%Healthcare Practitioners and Technical Occupations2902552.69%Architecture and Engineering Occupations1701821.92%Arts, Design, Entertainment, Sports, and Media Occ2701791.89%Community and Social Services Occupations2101361.43%Protective Service Occupations2501081.14%Personal Care and Service Occupations190670.71%Life, Physical, and Social Science Occupations230340.36%Farming, Fishing, and Forestry Occupations450200.21%N/A********Military Specific Occupations550**	Production Occupations	510	500	5.28%
Computer and Mathematical Occupations1504805.06%Healthcare Support Occupations3104094.32%Food Preparation and Serving Related Occupations3503934.15%Building and Grounds Cleaning and Maintenance Occ3702953.11%Installation, Maintenance, and Repair Occs4902903.06%Healthcare Practitioners and Technical Occupations2902552.69%Architecture and Engineering Occupations1701821.92%Arts, Design, Entertainment, Sports, and Media Occ2701791.89%Community and Social Services Occupations2101361.43%Protective Service Occupations2501081.14%Personal Care and Service Occupations390900.95%Life, Physical, and Social Science Occupations190670.71%Legal Occupations230340.36%Farming, Fishing, and Forestry Occupations450200.21%N/AN/A****Military Specific Occupations550**	Sales and Related Occupations	410	489	5.16%
Healthcare Support Occupations3104094.32%Food Preparation and Serving Related Occupations3503934.15%Building and Grounds Cleaning and Maintenance Occ3702953.11%Installation, Maintenance, and Repair Occs4902903.06%Healthcare Practitioners and Technical Occupations2902552.69%Architecture and Engineering Occupations1701821.92%Arts, Design, Entertainment, Sports, and Media Occ2701791.89%Community and Social Services Occupations2101361.43%Protective Service Occupations2501081.14%Personal Care and Service Occupations290900.95%Life, Physical, and Social Science Occupations190670.71%Legal Occupations230340.36%Farming, Fishing, and Forestry Occupations450200.21%N/AN/A****Military Specific Occupations550**	Business and Financial Operations Occupations	130	488	5.15%
Food Preparation and Serving Related Occupations3503934.15%Building and Grounds Cleaning and Maintenance Occ3702953.11%Installation, Maintenance, and Repair Occs4902903.06%Healthcare Practitioners and Technical Occupations2902552.69%Architecture and Engineering Occupations1701821.92%Arts, Design, Entertainment, Sports, and Media Occ2701791.89%Community and Social Services Occupations2101361.43%Protective Service Occupations2501081.14%Education, Training, and Library Occupations2501081.14%Personal Care and Service Occupations190670.71%Legal Occupations230340.36%Farming, Fishing, and Forestry Occupations450200.21%N/AN/A****Military Specific Occupations550**	Computer and Mathematical Occupations	150	480	5.06%
Building and Grounds Cleaning and Maintenance Occ3702953.11%Installation, Maintenance, and Repair Occs4902903.06%Healthcare Practitioners and Technical Occupations2902552.69%Architecture and Engineering Occupations1701821.92%Arts, Design, Entertainment, Sports, and Media Occ2701791.89%Community and Social Services Occupations2101361.43%Protective Service Occupations2501081.14%Education, Training, and Library Occupations2501081.14%Personal Care and Service Occupations190670.71%Legal Occupations230340.36%Farming, Fishing, and Forestry Occupations450200.21%N/A******Military Specific Occupations550**	Healthcare Support Occupations	310	409	4.32%
Installation, Maintenance, and Repair Occs4902903.06%Healthcare Practitioners and Technical Occupations2902552.69%Architecture and Engineering Occupations1701821.92%Arts, Design, Entertainment, Sports, and Media Occ2701791.89%Community and Social Services Occupations2101361.43%Protective Service Occupations3301151.21%Education, Training, and Library Occupations2501081.14%Personal Care and Service Occupations390900.95%Life, Physical, and Social Science Occupations190670.71%Legal Occupations230340.36%Farming, Fishing, and Forestry Occupations450200.21%N/AN/A****Military Specific Occupations550**	Food Preparation and Serving Related Occupations	350	393	4.15%
Healthcare Practitioners and Technical Occupations2902552.69%Architecture and Engineering Occupations1701821.92%Arts, Design, Entertainment, Sports, and Media Occ2701791.89%Community and Social Services Occupations2101361.43%Protective Service Occupations3301151.21%Education, Training, and Library Occupations2501081.14%Personal Care and Service Occupations390900.95%Life, Physical, and Social Science Occupations190670.71%Legal Occupations230340.36%Farming, Fishing, and Forestry Occupations450200.21%N/AN/A****Military Specific Occupations550**	Building and Grounds Cleaning and Maintenance Occ	370	295	3.11%
Architecture and Engineering Occupations1701821.92%Arts, Design, Entertainment, Sports, and Media Occ2701791.89%Community and Social Services Occupations2101361.43%Protective Service Occupations3301151.21%Education, Training, and Library Occupations2501081.14%Personal Care and Service Occupations390900.95%Life, Physical, and Social Science Occupations190670.71%Legal Occupations230340.36%Farming, Fishing, and Forestry Occupations450200.21%N/AN/A****	Installation, Maintenance, and Repair Occs	490	290	3.06%
Arts, Design, Entertainment, Sports, and Media Occ2701791.89%Community and Social Services Occupations2101361.43%Protective Service Occupations3301151.21%Education, Training, and Library Occupations2501081.14%Personal Care and Service Occupations390900.95%Life, Physical, and Social Science Occupations190670.71%Legal Occupations230340.36%Farming, Fishing, and Forestry Occupations450200.21%N/AN/A****Military Specific Occupations550**	Healthcare Practitioners and Technical Occupations	290	255	2.69%
Community and Social Services Occupations2101361.43%Protective Service Occupations3301151.21%Education, Training, and Library Occupations2501081.14%Personal Care and Service Occupations390900.95%Life, Physical, and Social Science Occupations190670.71%Legal Occupations230340.36%Farming, Fishing, and Forestry Occupations450200.21%N/AN/A******Military Specific Occupations550**	Architecture and Engineering Occupations	170	182	1.92%
Protective Service Occupations3301151.21%Education, Training, and Library Occupations2501081.14%Personal Care and Service Occupations390900.95%Life, Physical, and Social Science Occupations190670.71%Legal Occupations230340.36%Farming, Fishing, and Forestry Occupations450200.21%N/AN/A****Military Specific Occupations550**	Arts, Design, Entertainment, Sports, and Media Occ	270	179	1.89%
Education, Training, and Library Occupations2501081.14%Personal Care and Service Occupations390900.95%Life, Physical, and Social Science Occupations190670.71%Legal Occupations230340.36%Farming, Fishing, and Forestry Occupations450200.21%N/AN/A****Military Specific Occupations550**	Community and Social Services Occupations	210	136	1.43%
Personal Care and Service Occupations390900.95%Life, Physical, and Social Science Occupations190670.71%Legal Occupations230340.36%Farming, Fishing, and Forestry Occupations450200.21%N/AN/A******Military Specific Occupations550***	Protective Service Occupations	330	115	1.21%
Life, Physical, and Social Science Occupations190670.71%Legal Occupations230340.36%Farming, Fishing, and Forestry Occupations450200.21%N/AN/A****Military Specific Occupations550**	Education, Training, and Library Occupations	250	108	1.14%
Legal Occupations230340.36%Farming, Fishing, and Forestry Occupations450200.21%N/AN/A****Military Specific Occupations550**	Personal Care and Service Occupations	390	90	0.95%
Farming, Fishing, and Forestry Occupations450200.21%N/AN/A****Military Specific Occupations550**	Life, Physical, and Social Science Occupations	190	67	0.71%
N/AN/A****Military Specific Occupations550**	Legal Occupations	230	34	0.36%
Military Specific Occupations 550 * *	Farming, Fishing, and Forestry Occupations	450	20	0.21%
Minitary Specific Occupations 550	N/A	N/A	**	**
Total 9,478	Military Specific Occupations	550	*	*
	Total		9,478	



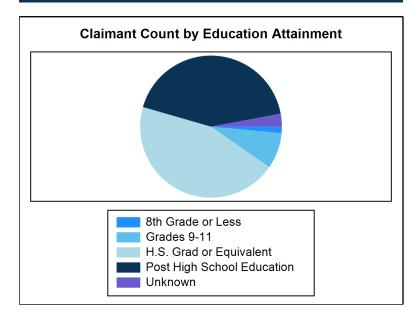
Claimants by NAICS of Separating Employer Marion County 2023Q4

NAICS Code	NAICS Title	Claimants	% of Total
56	Admin. & Support & Waste Mgt. & Rem. Services	1,389	14.65%
31-33	Manufacturing	965	10.18%
48-49	Transportation and Warehousing	964	10.17%
23	Construction	931	9.82%
62	Health Care and Social Services	888	9.37%
44-45	Retail Trade	866	9.14%
54	Professional, Scientific, and Technical Services	686	7.24%
72	Accommodation and Food Services	587	6.19%
N/A	No NAICS available	541	5.71%
42	Wholesale Trade	452	4.77%
52	Finance and Insurance	384	4.05%
81	Other Services(Except Public Administration)	195	2.06%
53	Real Estate and Rental and Leasing	168	1.77%
61	Educational Services	134	1.41%
51	Information	100	1.06%
92	Public Administration	83	0.88%
55	Management of Companies and Enterprises	59	0.62%
71	Arts, Entertainment, and Recreation	57	0.60%
11	Agriculture, Forestry, Fishing and Hunting	13	0.14%
22	Utilities	12	0.13%
21	Mining	*	*
99	Unallocated	*	*
Total		9,478	



Claimants by Educational Attainment/Highest Grade Completed - All NAICS Combined Marion County 2023Q4

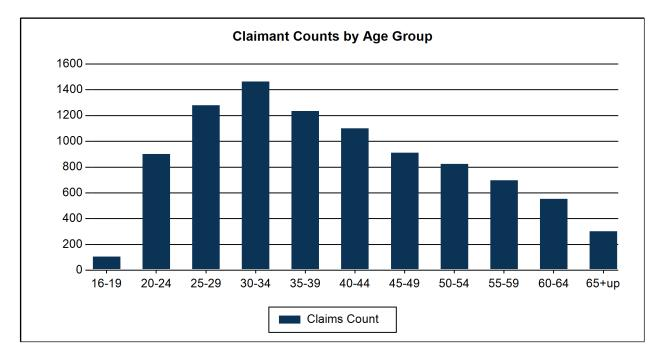
Category	Claimants	% of Total
8th Grade or Less	138	1.46%
Grades 9-11	778	8.21%
H.S. Grad or Equivalent	4,245	44.79%
Post High School Education	4,038	42.60%
Unknown	279	2.94%
Total	9,478	



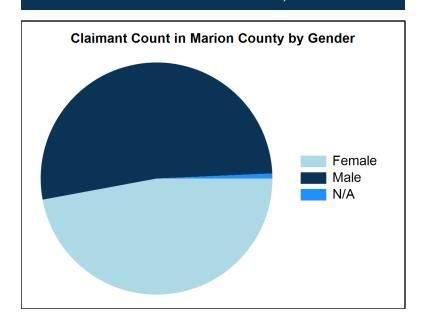
Claimants by Age Group - All NAICS Combined Marion County 2023Q4

Age Group	Claimants	% of Total
16-19	116	1.22%
20-24	910	9.60%
25-29	1,289	13.60%
30-34	1,474	15.55%
35-39	1,244	13.13%
40-44	1,109	11.70%
45-49	921	9.72%
50-54	834	8.80%
55-59	707	7.46%
60-64	563	5.94%
65+up	311	3.28%
Total	9,478	

Age calculated by Claims File Date - Birthdate



All NAICS Combined Claimants by Gender **Marion County** 2023Q4 Category Claimants % of Total Female 4,463 47.09% 4,949 52.22% Male N/A 66 0.70% Total 9,478



Claimants by Weeks Paid and Average Weekly Payment - All NAICS Combined Marion County 2023Q4

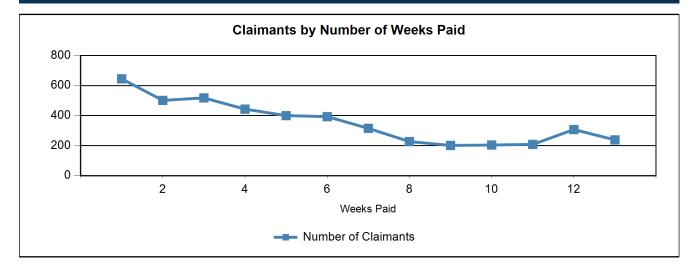
# of Unique Claimants	Average Proceed Amount (\$)	Average Entitlement Amount (\$)
645	279.67	314.63
501	277.81	314.52
518	279.59	312.94
443	281.79	316.49
400	275.92	308.23
393	269.92	302.22
315	274.53	309.01
227	273.54	311.98
201	280.25	313.75
204	286.06	321.79
208	274.22	306.83
307	284.22	314.56
238	291.50	329.73
	Claimants 645 501 518 443 400 393 315 227 201 204 208 307	ClaimantsAmount (\$)645279.67501277.81518279.59443281.79400275.92393269.92315274.53227273.54201280.25204286.06208274.22307284.22

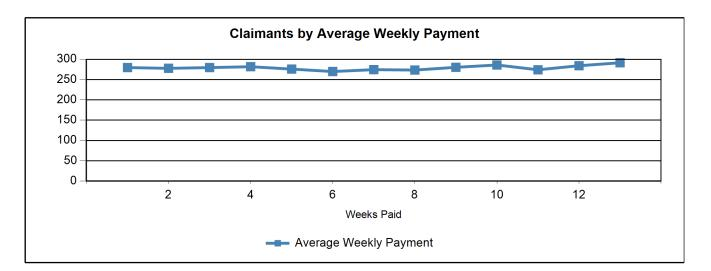
6

Average Number of Weeks Paid:

The number of weeks unemployed represent the number of weeks unemployed within the chosen time frame. These numbers do not represent the overall number of weeks for each person's spell of unemployment and may have additional weeks of unemployment beyond the chosen time frame.

Claimants by Weeks Paid and Average Weekly Payment - All NAICS Combined (cont.) Marion County 2023Q4





Methodology Notes

Claimant Analysis Scope = Unique Claimants Who Meet the Following Criteria:

Filed a continued claim for compensable weeks ending in 2023Q4 (regardless of payment status)

Filed an initial claim in 2023Q4 (regardless of claim status)

Transaction types of 'RG' (regular) and 'RV' (released vouchers) included.

Grand totals on each page excludes claimants from other states.

All claims types are included in the calculations in this report.

Additional Notes on "Weeks Paid and Average Weekly Payment" page: Other analyses include all claimants, regardless of payment status, so these counts may be smaller. Differences between entitlement amounts and proceeds amounts reflect amounts deducted for taxes, child support payments and/or employment payment amounts for vacation, holidays, etc. Entitlement amounts are based on employees' wages during the benefit determination period. Proceeds amounts are the actual dollar amounts of the checks that go out to claimants.

The City of Residence, County of Residence, and County of Employer pages only show the top 25 values. The remainder of the values are placed into an "Other" grouping.

Claims data extracted from the Workforce Warehouse database, designed primarily as a research database, may not match exactly other counts produced by or for the Employment & Training Administration of the U. S. Department of Labor.

Suppression:

*Data is non-disclosable in this cell due to primary suppression. If a value is less than 10 claimants, but greater than zero, the data is suppressed.

**Data is non-disclosable in this cell due to secondary suppression. In this case, if the value of a non-disclosable data cell can be determined by adding disclosed data and subtracting from the total, the 2nd smallest value is also suppressed.

Glossary of Terms

NAICS = Industry Codes. The North American Industry Classification System (NAICS) is the standard used by Federal statistical agencies in classifying business establishments for the purpose of collecting, analyzing, and publishing statistical data related to the U.S. business economy.

SOC = Occupational Codes. The Standard Occupational Classification (SOC) system is used by Federal statistical agencies to classify workers into occupational categories for the purpose of collecting, calculating, or disseminating data. All workers are classified into one of 840 detailed occupations according to their occupational definition.

Regional Listing

Economic Growth Regions

Economic Growth Region 1

Jasper, La Porte, Lake, Newton, Porter, Pulaski, Starke Counties

Economic Growth Region 2

Elkhart, Fulton, Kosciusko, Marshall, St Joseph Counties

Economic Growth Region 3 Adams, Allen, De Kalb, Grant, Huntington, Lagrange, Noble, Steuben, Wabash, Wells, Whitley Counties

Economic Growth Region 4

Benton, Carroll, Cass, Clinton, Fountain, Howard, Miami, Montgomery, Tippecanoe, Tipton, Warren, White Counties

Economic Growth Region 5 Boone, Hamilton, Hancock, Hendricks, Johnson, Madison, Marion, Morgan, Shelby Counties

Economic Growth Region 6

Blackford, Delaware, Fayette, Henry, Jay, Randolph, Rush, Union, Wayne Counties

<u>Economic Growth Region 7</u> Clay, Parke, Putnam, Sullivan, Vermillion, Vigo Counties

Economic Growth Region 8

Brown, Daviess, Greene, Lawrence, Martin, Monroe, Orange, Owen Counties

Economic Growth Region 9

Dearborn, Decatur, Franklin, Jackson, Jefferson, Jennings, Ohio, Ripley, Switzerland Counties

Economic Growth Region 10 Clark, Crawford, Floyd, Harrison, Scott, Washington Counties

<u>Economic Growth Region 11</u> Dubois, Gibson, Knox, Perry, Pike, Posey, Spencer, Vanderburgh, Warrick Counties

Custom Regions

Economic Growth Region 5, No Marion County

Boone, Hamilton, Hancock, Hendricks, Johnson, Madison, Morgan, Shelby Counties

<u>radiusIN</u>

Crawford, Daviess, Dubois, Greene, Lawrence, Martin, Orange, Washington Counties

IEDC - Northwest Region

Jasper, Lake, LaPorte, Newton, Porter, Pulaski, and Starke Counties

IEDC - North Central Region

Elkhart, Fulton, Kosciusko, Marshall, St. Joseph Counties

IEDC - Northeast Region

Adams, Allen, DeKalb, Grant, Huntington, LaGrange, Noble, Steuben, Wabash, Wells, Whitley Counties

IEDC - Central Region

Benton, Blackford, Boone, Brown, Carroll, Cass, Clay, Clinton, Delaware, Fayette, Fountain, Hamilton, Hancock, Hendricks, Henry, Howard, Jay, Johnson, Madison, Marion, Miami, Monroe, Montgomery, Morgan, Owen, Parke, Putnam, Randolph, Rush, Shelby, Sullivan, Tippecanoe, Tipton, Union, Vermillion, Vigo, Warren, Wayne, White Counties

IEDC - Southwest Region

Daviess, Dubois, Gibson, Greene, Knox, Lawrence, Martin, Orange, Perry, Pike, Posey, Spencer, Vanderburgh, Warrick Counties

IEDC - Southeast Region

Bartholomew, Clark, Crawford, Dearborn, Decatur, Floyd, Franklin, Harrison, Jackson, Jefferson, Jennings, Ohio, Ripley, Scott, Switzerland, Washington Counties