

**UI CLAIMANT PROFILE** 

	ment Benefits
Unemploy	ment Benefits im Form etails as possible. Failure to do so may result in the personal Information Other Names
amplete this de	etails as possible. Failure to do so may result in the personal Information Other Names
me .	20
ent Address: State: Mobile	Telephone
2nd Quarter 2023 Unemployment Claimant Inst	

### **Reported By Mike Petro**

Regional Workforce Analyst

**Email Mike** 

GPetro@dwd.in.gov

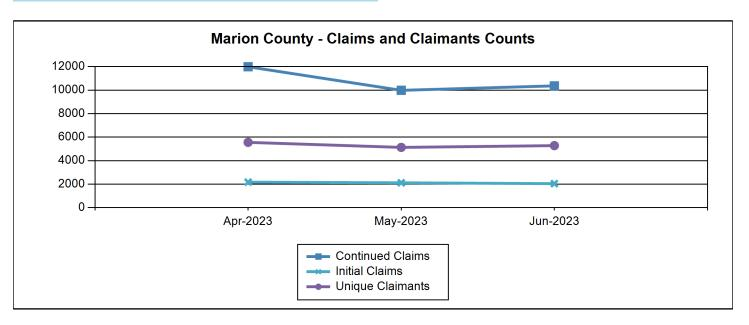
Tel: 317-232-8539



This report is a profile of UI Claimants receiving benefits for Unemployment Insurance. The numbers presented in this profile do not represent the total unemployed population.

## Claimants by Month - All NAICS Combined Marion County 2023Q2

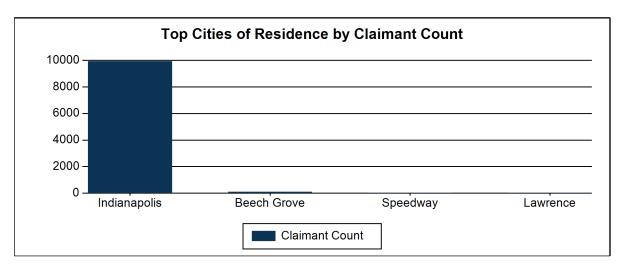
Month	Continued Claims	Initial Claims	Unique Claimants
Apr-2023	11,986	2,169	5,555
May-2023	9,981	2,115	5,127
Jun-2023	10,361	2,042	5,276



Note that continued claims counts may include multiple claims for the same individual.

# Claimants by Indiana City of Residence - All NAICS Combined Marion County 2023Q2

City Name	Claimants	% of Total
Indianapolis	9,919	97.68%
Beech Grove	106	1.04%
Lawrence	22	0.22%
Speedway	22	0.22%
Cumberland	*	*
Avon	*	*
Castleton	*	*
Fishers	*	*
Clermont	*	*
Anderson	*	*
Indpls	*	*
Southport	*	*
Greenwood	*	*
Noblesville	*	*
Eagle Creek	*	*
East Chicago	*	*
Acton	*	*
Indiapolis	*	*
Martinsville	*	*
Meridian Hills	*	*
Homecroft	*	*
Jeffersonville	*	*
Indapolis	*	*
Mays	*	*
Indianapolis In	*	*
Other	24	0.24%
Total	10,155	




# Claimants by Indiana County of Residence - All NAICS Combined Marion County 2023Q2

County Name	Claimants	% of Total
Marion	10,155	100.00%
Total	10,155	

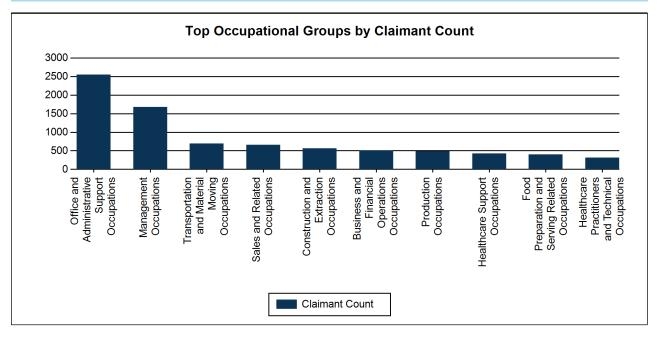
## Claimants by Indiana County of Employer - All NAICS Combined Marion County 2023Q2

County Name	County Fips	Claimants
Marion	097	4,563
Multi-County or N/A		3,169
Hamilton	057	704
Hendricks	063	270
Boone	011	225
Johnson	081	160
St Joseph	141	85
Allen	003	81
Hancock	059	77
Lake	089	77
Bartholomew	005	72
Tippecanoe	157	56
Clark	019	53
Monroe	105	53
Morgan	109	47
Porter	127	44
Madison	095	42
Vanderburgh	163	40
Delaware	035	32
Elkhart	039	30
Shelby	145	26
Howard	067	24
Grant	053	19
La Porte	091	16
Floyd	043	13
Other		177
Total		10,155



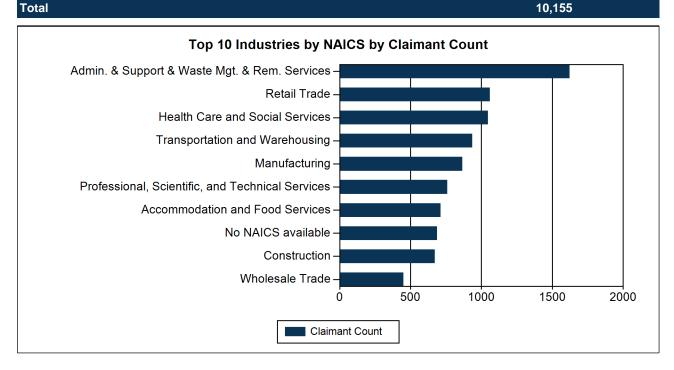
### Occupational Group Based on Self-Reported SOC Code - All NAICS Combined Marion County 2023Q2

Occupational Group Description	SOC Code	Claimants	% of Total
Office and Administrative Support Occupations	430	2,551	25.12%
Management Occupations	110	1,677	16.51%
Transportation and Material Moving Occupations	530	693	6.82%
Sales and Related Occupations	410	655	6.45%
Construction and Extraction Occupations	470	565	5.56%
Business and Financial Operations Occupations	130	513	5.05%
Production Occupations	510	488	4.81%
Healthcare Support Occupations	310	427	4.20%
Food Preparation and Serving Related Occupations	350	397	3.91%
Healthcare Practitioners and Technical Occupations	290	310	3.05%
Installation, Maintenance, and Repair Occs	490	297	2.92%
Building and Grounds Cleaning and Maintenance Occ	370	247	2.43%
Arts, Design, Entertainment, Sports, and Media Occ	270	237	2.33%
Computer and Mathematical Occupations	150	229	2.26%
Protective Service Occupations	330	161	1.59%
Education, Training, and Library Occupations	250	154	1.52%
Architecture and Engineering Occupations	170	140	1.38%
Personal Care and Service Occupations	390	132	1.30%
Community and Social Services Occupations	210	114	1.12%
Life, Physical, and Social Science Occupations	190	77	0.76%
Legal Occupations	230	57	0.56%
Farming, Fishing, and Forestry Occupations	450	16	0.16%
N/A	N/A	**	**
Military Specific Occupations	550	*	*
Total		10,155	



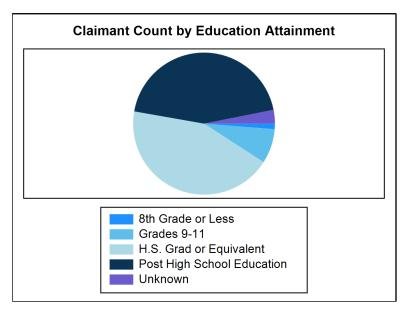
## Claimants by NAICS of Separating Employer Marion County 2023Q2

NAICS Title	Claimants	% of Total
Admin. & Support & Waste Mgt. & Rem. Services	1,622	15.97%
Retail Trade	1,060	10.44%
Health Care and Social Services	1,046	10.30%
Transportation and Warehousing	935	9.21%
Manufacturing	865	8.52%
Professional, Scientific, and Technical Services	759	7.47%
Accommodation and Food Services	713	7.02%
No NAICS available	688	6.77%
Construction	672	6.62%
Wholesale Trade	451	4.44%
Finance and Insurance	406	4.00%
Other Services(Except Public Administration)	199	1.96%
Real Estate and Rental and Leasing	186	1.83%
Educational Services	171	1.68%
Information	136	1.34%
Public Administration	82	0.81%
Management of Companies and Enterprises	80	0.79%
Arts, Entertainment, and Recreation	63	0.62%
Utilities	*	*
Agriculture, Forestry, Fishing and Hunting	*	*
Mining	*	*
Unallocated	*	*
	Admin. & Support & Waste Mgt. & Rem. Services Retail Trade Health Care and Social Services Transportation and Warehousing Manufacturing Professional, Scientific, and Technical Services Accommodation and Food Services No NAICS available Construction Wholesale Trade Finance and Insurance Other Services(Except Public Administration) Real Estate and Rental and Leasing Educational Services Information Public Administration Management of Companies and Enterprises Arts, Entertainment, and Recreation Utilities Agriculture, Forestry, Fishing and Hunting Mining	Admin. & Support & Waste Mgt. & Rem. Services       1,622         Retail Trade       1,060         Health Care and Social Services       1,046         Transportation and Warehousing       935         Manufacturing       865         Professional, Scientific, and Technical Services       759         Accommodation and Food Services       713         No NAICS available       688         Construction       672         Wholesale Trade       451         Finance and Insurance       406         Other Services(Except Public Administration)       199         Real Estate and Rental and Leasing       186         Educational Services       171         Information       136         Public Administration       82         Management of Companies and Enterprises       80         Arts, Entertainment, and Recreation       63         Utilities       *         Agriculture, Forestry, Fishing and Hunting       *         Mining       *



## Claimants by Educational Attainment/Highest Grade Completed - All NAICS Combined Marion County 2023Q2

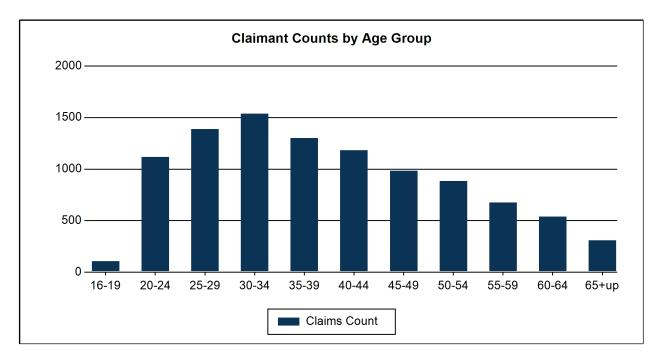
Category	Claimants	% of Total
8th Grade or Less	127	1.25%
Grades 9-11	799	7.87%
H.S. Grad or Equivalent	4,432	43.64%
Post High School Education	4,480	44.12%
Unknown	317	3.12%
Total	10,155	



# Claimants by Age Group - All NAICS Combined Marion County 2023Q2

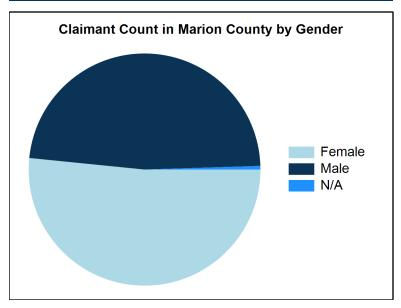
Age Group	Claimants	% of Total
16-19	120	1.18%
20-24	1,129	11.12%
25-29	1,401	13.80%
30-34	1,548	15.24%
35-39	1,312	12.92%
40-44	1,194	11.76%
45-49	997	9.82%
50-54	896	8.82%
55-59	687	6.77%
60-64	550	5.42%
65+up	321	3.16%
Total	10,155	

Age calculated by Claims File Date - Birthdate



## All NAICS Combined Claimants by Gender Marion County 2023Q2

Category	Claimants	% of Total
Female	5,239	51.59%
Male	4,865	47.91%
N/A	51	0.50%
Total	10,155	



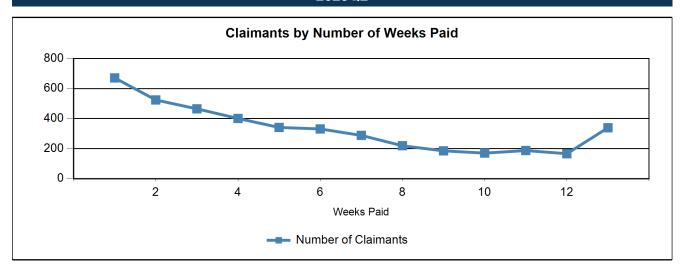
### Claimants by Weeks Paid and Average Weekly Payment - All NAICS Combined Marion County 2023Q2

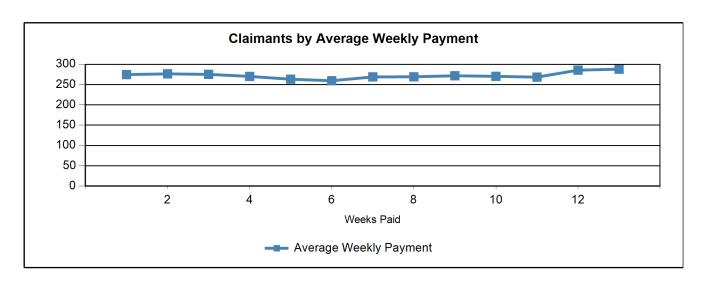
Weeks Unemployed	# of Unique Claimants	Average Proceed Amount (\$)	Average Entitlement Amount (\$)
1	671	274.76	307.21
2	524	276.44	313.20
3	465	275.25	307.93
4	401	270.19	302.35
5	341	263.32	294.06
6	331	259.56	290.58
7	288	268.92	304.79
8	219	269.30	301.83
9	185	271.77	303.60
10	170	270.42	304.48
11	187	268.39	298.95
12	166	285.60	316.48
13	339	288.06	318.08

Average Number of Weeks Paid:

The number of weeks unemployed represent the number of weeks unemployed within the chosen time frame. These numbers do not represent the overall number of weeks for each person's spell of unemployment and may have additional weeks of unemployment beyond the chosen time frame.

### Claimants by Weeks Paid and Average Weekly Payment - All NAICS Combined (cont.) Marion County 2023Q2





#### **Methodology Notes**

#### Claimant Analysis Scope = Unique Claimants Who Meet the Following Criteria:

Filed a continued claim for compensable weeks ending in 2023Q2 (regardless of payment status)

Filed an initial claim in 2023Q2 (regardless of claim status)

Transaction types of 'RG' (regular) and 'RV' (released vouchers) included.

Grand totals on each page excludes claimants from other states.

All claims types are included in the calculations in this report.

Additional Notes on "Weeks Paid and Average Weekly Payment" page:

Other analyses include all claimants, regardless of payment status, so these counts may be smaller.

Differences between entitlement amounts and proceeds amounts reflect amounts deducted for taxes, child support payments and/or employment payment amounts for vacation, holidays, etc.

Entitlement amounts are based on employees' wages during the benefit determination period.

Proceeds amounts are the actual dollar amounts of the checks that go out to claimants.

The City of Residence, County of Residence, and County of Employer pages only show the top 25 values. The remainder of the values are placed into an "Other" grouping.

Claims data extracted from the Workforce Warehouse database, designed primarily as a research database, may not match exactly other counts produced by or for the Employment & Training Administration of the U. S. Department of Labor.

#### **Suppression:**

\*Data is non-disclosable in this cell due to primary suppression. If a value is less than 10 claimants, but greater than zero, the data is suppressed.

\*\*Data is non-disclosable in this cell due to secondary suppression. In this case, if the value of a non-disclosable data cell can be determined by adding disclosed data and subtracting from the total, the 2nd smallest value is also suppressed.

### **Glossary of Terms**

**NAICS** = Industry Codes. The North American Industry Classification System (NAICS) is the standard used by Federal statistical agencies in classifying business establishments for the purpose of collecting, analyzing, and publishing statistical data related to the U.S. business economy.

**SOC** = Occupational Codes. The Standard Occupational Classification (SOC) system is used by Federal statistical agencies to classify workers into occupational categories for the purpose of collecting, calculating, or disseminating data. All workers are classified into one of 840 detailed occupations according to their occupational definition.

### **Regional Listing**

### **Economic Growth Regions**

#### **Economic Growth Region 1**

Jasper, La Porte, Lake, Newton, Porter, Pulaski, Starke Counties

#### **Economic Growth Region 2**

Elkhart, Fulton, Kosciusko, Marshall, St Joseph Counties

#### **Economic Growth Region 3**

Adams, Allen, De Kalb, Grant, Huntington, Lagrange, Noble, Steuben, Wabash, Wells, Whitley Counties

#### **Economic Growth Region 4**

Benton, Carroll, Cass, Clinton, Fountain, Howard, Miami, Montgomery, Tippecanoe, Tipton, Warren, White Counties

#### **Economic Growth Region 5**

Boone, Hamilton, Hancock, Hendricks, Johnson, Madison, Marion, Morgan, Shelby Counties

#### **Economic Growth Region 6**

Blackford, Delaware, Fayette, Henry, Jay, Randolph, Rush, Union, Wayne Counties

#### **Economic Growth Region 7**

Clay, Parke, Putnam, Sullivan, Vermillion, Vigo Counties

#### **Economic Growth Region 8**

Brown, Daviess, Greene, Lawrence, Martin, Monroe, Orange, Owen Counties

#### **Economic Growth Region 9**

Dearborn, Decatur, Franklin, Jackson, Jefferson, Jennings, Ohio, Ripley, Switzerland Counties

#### **Economic Growth Region 10**

Clark, Crawford, Floyd, Harrison, Scott, Washington Counties

#### **Economic Growth Region 11**

Dubois, Gibson, Knox, Perry, Pike, Posey, Spencer, Vanderburgh, Warrick Counties

### **Custom Regions**

#### **Economic Growth Region 5, No Marion County**

Boone, Hamilton, Hancock, Hendricks, Johnson, Madison, Morgan, Shelby Counties

#### radiusIN

Crawford, Daviess, Dubois, Greene, Lawrence, Martin, Orange, Washington Counties

#### **IEDC - Northwest Region**

Jasper, Lake, LaPorte, Newton, Porter, Pulaski, and Starke Counties

#### **IEDC - North Central Region**

Elkhart, Fulton, Kosciusko, Marshall, St. Joseph Counties

#### **IEDC - Northeast Region**

Adams, Allen, DeKalb, Grant, Huntington, LaGrange, Noble, Steuben, Wabash, Wells, Whitley Counties

#### **IEDC - Central Region**

Benton, Blackford, Boone, Brown, Carroll, Cass, Clay, Clinton, Delaware, Fayette, Fountain, Hamilton, Hancock, Hendricks, Henry, Howard, Jay, Johnson, Madison, Marion, Miami, Monroe, Montgomery, Morgan, Owen, Parke, Putnam, Randolph, Rush, Shelby, Sullivan, Tippecanoe, Tipton, Union, Vermillion, Vigo, Warren, Wayne, White Counties

#### **IEDC - Southwest Region**

Daviess, Dubois, Gibson, Greene, Knox, Lawrence, Martin, Orange, Perry, Pike, Posey, Spencer, Vanderburgh, Warrick Counties

#### **IEDC - Southeast Region**

Bartholomew, Clark, Crawford, Dearborn, Decatur, Floyd, Franklin, Harrison, Jackson, Jefferson, Jennings, Ohio, Ripley, Scott, Switzerland, Washington Counties